

Round Count: 10 pistol, carbine 10, shotgun 4

Directions: gun order, shooter's choice. Carbine stage on middle table. Shotgun staged on right table. Pistols holstered or staged on left table. Shooter starts behind table of choice as SASS default. Carbine not last.

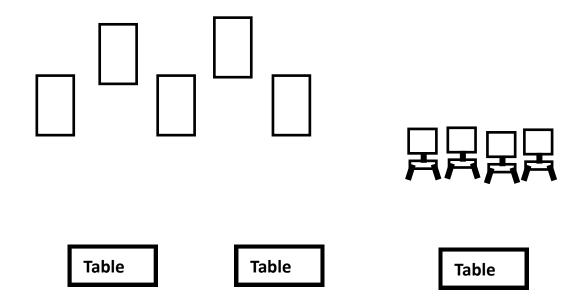
Procedure: When shooter is ready state your line: <u>Shooter Ready</u>

ATB – Pistols: From left table double tap sweep from either side. Ground pistols.

Carbine: From center table, Double tap sweep from other side. Ground Carbine

Shotgun: Engage KDs until down. Ground shotgun





Round Count: 10 pistol, carbine 10, shotgun 4

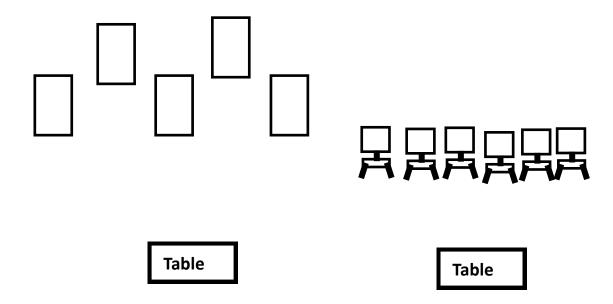
Directions: Gun order, shooter's choice. Carbine stage on left table. Shotgun staged on right table. Pistols holstered or staged on middle table. Shooter starts behind table of choice with hands flat on table.

Procedure: When shooter is ready state your line: Shooter Ready

ATB – Pistols: From middle table engage the targets in a Palindrome sweep from either side (1-2-2-2-3-3-4-4-4-5) or (5-4-4-4-3-3-2-2-2-1). Ground pistols.

Carbine: From left repeat pistol sequence. Ground Carbine

Shotgun: Engage KDs from left or right in a sweep. Makes up in subsequent sweeps. Ground shotgun



Round Count: 10 pistol, carbine 10, shotgun 6

Directions: Carbine stage on left table. Shotgun staged on right table. Pistols holstered or staged on left table. Shooter starts behind right table with shotgun in hand.

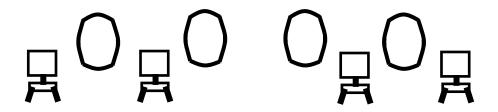
Procedure: When shooter is ready state your line: Shooter Ready

ATB – Shotgun: Engage KDs center two, then inner two then outer two. Make up immediately. Ground shotgun

Carbine: Alternate on upper target for 4 rounds then double tap sweep the lower targets. Ground carbine.

Pistols: Repeat the carbine sequence, Ground pistols

Gun Order: Sg/C/P



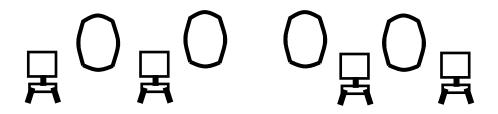
Table

Round Count: 10 pistol, carbine 10, shotgun 4

Directions: Carbine and shotgun stage on table. Pistols holstered or staged on table. Shooter starts with hands on head.

Procedure: When shooter is ready state your line: Shooter Ready

ATB — With pistol engage the targets from the left or right. (1-2-3-4-2-3-1-2 -3-4) or (4-3-2-1-3-2-4-3-2-1) Ground pistols,. Carbine, repeat the pistol sequence. Ground carbine. With shotgun engage all targets until down.




Table

Round Count: 10 pistol, carbine 10, shotgun 4

Directions: Carbine and shotgun stage on table. Pistols holstered or staged on table. Shooter starts with back to targets, SASS default.

Procedure: When shooter is ready state your line: Shooter Ready

ATB — With pistol and/or carbine engage the targets from the left or right with a Hoot Sweep. (1-2-2-3-3-2-2-3-3-4) Ground guns,. With shotgun sweep the targets from either end. Down misses on next sweep. Ground shotgun



Table

Round Count: 10 pistol, carbine 10, shotgun 4

Directions: Carbine and shotgun stage on table. Pistols holstered or staged on table. Shooter starts with shotgun in hand.

Procedure: When shooter is ready state your line: Shooter Ready

ATB — With Shotgun down any two targets. No MAKE UPS Ground shotgun. With carbine shoot the targets in a continuous Nv sweep. Ground pistols.. With shotgun down other two targets. NO MAKEUPS With pistols repeat carbine sequence. Ground pistols. With shotgun make up any standing KDs